

### **INDEX**

### PRICES HAVE BEEN UPDATED FOR 2024.

# New catalog available soon. Please call or email for quote on current pricing. 2022 Price Index

Effective Date 4.4.2022

Company Profile	1	TB25 TB30 TB40	15
Packaging Photos		Extra Capacity- PHB & CBS	16
			17
Specialty Equipment	3	DS1 & DS1T	
Row Disc Bedder		Tillers- RTC, RTM & RTR	18
Disc Plow	4	Pull Type Spreaders and ATV Disc	19
Spike Harrow	4		
3pt. Spreader	4	Lift Type Disc Harrows	
Subsoilers	5	Compact Models- TGE & TME	20
V Plow	6	Utility Models- THE	21
Cultipackers	7-8	TH	22
CPL & BCP	7	Optional Equipment- TGE, TME, THE & TH	23
DCP	8	Heavy Duty Models-TL43	24
High Capacity Carted Hay Rake: TVR	9	Optional Equipment TL43	25
Landscape Equipment		T4X	26
Landscape Rakes: LR1 & LR2	10	HL	27
Grader Blades- GB1, GB4, GB4HR	11	Optional Equipment -TL43, T4X & HL	28
GB5	12	3pt. Offset Disc-TLO	29
Land Planes- LP1, LP2 & LP3	13	LO40	30
Box Blades- BB0, TB1 & TB2	14	Optional Equipment-TLO & LO40	31
		Pull Type Disc TW5 & TW6	32-38
		Optional Equipment TW5	34-35
		Optional Equipment TW6	38
		Pull Type Offset Disc- 38 Series & 40 Series	39-44
		Optiðnal Equipment	44
		MVT	45-46





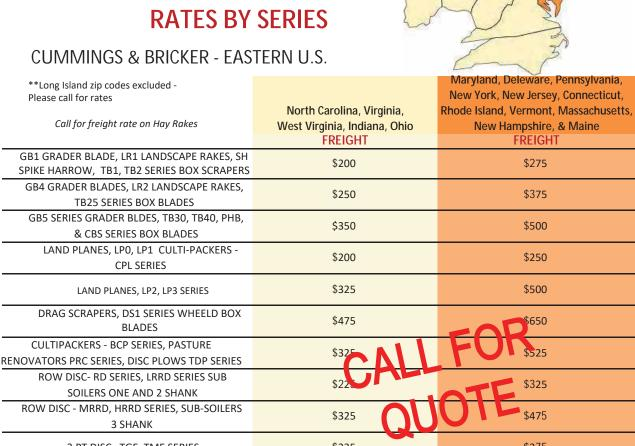
ent pricing

Distributor of agricultural, light industrial, forestry, landscaping and snow equipment

www.cummingsandbricker.com support@cummingsandbricker.com

Revised 7/05/2019





oon. Please call or email for quote

3 PT DISC TGE, TME SERIES \$225 \$275 \$275 \$350 3 PT DISC THE, TH SERIES \$425 \$575 3 PT DISC TL43, T4X, TLO SERIES \$175 \$275 ATV DISC SPREADERS SF SERIES \*packaging fee on spreaders \$200/\$50\* \$275/\$50\* \$185 \$250 **RTC Series Tillers** \$250 \$300 **RTM Series Tiller** HL LIFT HARROWS, LO40 OFFSETS, TW5,

CALL FOR RATE

100-120 Lehigh Ave. | P.O. Box 928 Batavia, NY 14021-0928 Phone: 585-343-5411

TW6, 38, 42, VT SERIES WHEEL DISC, TVR

RAKES, VP SERIES V PLOWS

**CALL FOR RATE** 

Fax: 888-852-7406

## PRICES HAVE BEEN UPDATED FOR COMPANY PROFILE

New catalog available soon. Please call or email for quote on current pricing.

Monroe Tufline has designed and manufactured a complete line of tillage and dirt working equipment since the company's founding in 1958. Monroe Tufline Manufacturing Company Inc., was founded by brothers, Joseph S. Perkins and J.C. Perkins in Columbus, MS with the purpose of building quality farm equipment. Joe and J.C. had both worked in another farm implement business before becoming the first two employees of Monroe Manufacturing which was located in a small garage on "river hill" in Columbus near the Tombigbee River. The name Monroe Manufacturing was chosen due to their first customer being located in neighboring Monroe County Mississippi. The business was incorporated on November 23, 1961. There was another company named Monroe Manufacturing, hence the name Tufline was created by Joe Perkins and added to Monroe. He said "Tufline" meant a tough line of equipment. The Tufline brand name was born and has become a well known brand and synonymous with quality in the industry.

Monroe Tufline operated on Highway 82 west of town for a few years until moving in 1964 to the present location on 2219 Tufline Lane, just off Highway 45 North in Columbus. Many building additions and product additions occurred over the years as the business grew.

The Monroe Mister sprayer was among one of the first products produced as were three point disc harrows, which was the primary product for many years until many new product offerings were introduced in the early 80's and beyond. A big addition to the product offering was box blades and grader blades which were the first products in Tufline's expanding line of Landscape equipment. Many other specialty implements were introduced over the years which became Tufline's Specialty Equipment Line which include sub-soilers, v-plows, disc plows, row disc, pasture renovators, and cultipackers.

In the 90's, Tufline's Sportsman line of products was introduced which included disc harrows, box blades, landscape rakes, and pull type spreaders all designed to be pulled with all-terrain vehicles. These implements were designed with the same principles of quality that were put into the tractor implements which made them the toughest line of ATV implements on the market.

Tufline continued to grow and expand the disc harrow product line which continues to be the foundation and staple of their product offering. Lift disc harrows range from 4' to 10'6" widths. Pull-Type disc harrows in tandem and offset designs are offered from 6' to 17' widths. The latest additions to Tufline's product offering include wheeled box scrapers, vertical tillage implements, rotary tillers, and hay rakes.

Joe Perkins continued to work at the company he started with his brother until his passing in 1999. J.C. Perkins retired in 2002. Joe's son, Tim Perkins, now serves as President and J.C.'s son, Sid Perkins, serves as Vice-President. They strive to continue to manage the company with the honesty and integrity that their fathers exemplified.

Tufline is very thankful for the continuous business from their loyal dealers and distributors that have offered our quality line of products for the last 60 plus years. These products are ideal for game plot development, small gardens, farming operations, and many other applications at the home, ranch, or farm. If you are not yet a part of our customer family, we trust you will be soon. We appreciate your interest in our products and look forward to serving you. For additional information on Monroe Tufline products and services, contact us or call 662-328-8347.

Mailing Address: PO BOX 7755 COLUMBUS, MS 39705 Physical Address: 2219 TUFLINE LANE COLUMBUS, MS 39705 662.328.8347 products@monroetufline.com www.monroetufline.com



Below are some examples of our packaging of units ready for shipping.



TW5 SERIES



**DS1 SERIES** 



TB40 SERIES



TH SERIES



TW5 SERIES



**V-PLOW** 



**ROW DISC SERIES** 

### SPECIAL NOTES

- Horsepower requirements may vary from two wheel drive to four wheel drive according to tractor specifications, and ground conditions
- Please note any shortage on shipments not reported within 15 days of delivery date will not be honored.
- Specifications and prices are subject to change without prior notice. Prices FOB Columbus, Mississippi

### New catalog available soon. Please call or email for quote on current pricing.

### **ROW DISC BEDDER RD SERIES**

### 1 Row Bedders

- Designed for 15 to 50 horsepower tractors
- 3" Square tool bar
- 1 1/8" Square gang axle Sealed ball bearing
- Adjustable gang centers Plain blades standard
- Category 1
- Quick Hitch compatible

RD SERIES						
MODEL#	RD42018					
Row	1					
Blades	20"/18"					
Hitch	Cat.1					
Color Option	Tufline Red					
Color Option	Black					
Weight	204#					
List	\$1,742					



### **REVERSIBLE 6-BLADE MODELS** LRRD6

- Designed for 25-50 horsepower tractors
- 3" Square x 84" Tool bar
- 2 Three blade gangs
- Plain blades standard
- Notched disc blades optional
- Adjustable gang centers
- Gang reversible for pulling beds down
- Quick Hitch compatible

### MRRD6 and HRRD6

- Designed for 40 to 75 horsepower tractors
- 4" Square x 84" Tool bar on MRRD6 and HRRD6
- 2 Three blade gangs
- Plain blades standard
- Notched disc blades optional
- Adjustable gang centers
- Gang reversible for pulling beds down

REVERSIBLE 6 BLADE MODELS									
MODEL#	LRRD6	MRRD6	HRRD6						
Horsepower	25-50	40-75	40-75						
Tool Bar	3" Sq. x 84"	4" Sq. x 84"	4" Sq. x 84"						
Blades	18",20" & 22"	20",22" & 24"	22",24" & 26"						
Hitch	Cat. 1 & 2	Cat. 2	Cat. 2						
Weight	555#	963#	1,091#						
<b>Color Option</b>	Tufline Red Black	Tufline Red Black	Tufline Red Black						
List	\$2,677	\$4,080	\$5,168						







### SPINE HARROWFOR 2027. SPREADERS

New catalog available soon. Please call or email for quote on current

### **DISC PLOW**

- TDP2 SERIES 2 & 3 BladeDesigned for 50 to 75 horsepower tractors
- 2 & 3 blade models 22, 24, 26 or 28 inch disc blades Adjustable furrow wheels
- Gauge wheel standard on all models
- Blade scrapers optional equipment



TDP2 SERIES										
MODEL#	TDP2222	TDP2224	TDP2226	TDP2324	TDP2326	TDP2328				
Width (in.)	27"	28 1/2"	30"	42"	44"	46"				
Blades	2-22"	2-24"	2-26"	3-24"	3-26"	3-28"				
Hitch	Cat. 1	Cat. 1	Cat. 1	Cat. 2	Cat. 2	Cat. 2				
Weight	665#	693#	710#	1,005#	1,025#	\$1,042				
<b>Color Option</b>	Black	Black	Black	Black	Black	# Black				
List	\$4,724	\$4,916	\$5,058	\$7,087	\$7,306	\$7,621				

OPTIONAL EQUIPMENT								
Part #	Description	Weight	List					
SCPR2	Scraper Kit for 2-Blade Disc Plow	20#	\$186					
SCPR3	Scraper Kit for 3-Blade Disc Plow	32#	\$287					

### SPIKE HARROW SH SERIES Temporarily Suspended

MODEL#	SH72	SH90
Spikes	40	50
Width (ft.)	- F	7'6"
Weight	270#	310#
Hitch SU	Cat.1	Cat.1
Color Option	Black	Black
•	ly Suspended Die	ase Call For Pricing

List Temporarily Suspended Please Call For Pricing

### SF3500 SERIES 3 PT. HITCH SPREADER

- PTO driven
- Adjustable spreading angle right, left, or straight
- Engage, disengage lever
- Spreader veins, spreader plate and open & close plates are stainless
- Quick Hitch not available

	SF3500 SERIES	
Model #	SF3500S	SF3500P
Hoper Material	Stainless	Poly
Capacity	*600#*	*600#*
Hitch	Cat. 1	Cat. 1
Weight	#205	#205
List	\$1,509	\$1,259



OPTIONAL EQUIPMENT FOR SF3500 SERIES							
Part #	Description	Weight	List				
16594	Articulated Agitator	2#	\$63				

New catalog available soon. Please call or email for quote on current pricing.

### **SUBSOILERS**

# ONE, TWO AND THREE SHANK SUBSOILER Designed for 30 to 130 horsepower tractors 24", 28" and 32" x 1 1/4" Hi-strength shanks One and Two shank models- Single bar - 7" x 5" tube frame Three shank models- Double bar - 7" x 5" & 5" x 3" tube frame

- Heat treated points
- Parking stands are standard equipment
- Quick Hitch compatible



SINGLE BAR SERIES										
MODEL#	1S24	<b>1S28</b>	<b>1S242</b>	<b>1S282</b>	2S24	2S28	<b>2S2460</b>	<b>2S2860</b>	2S2480	2S2880
Frame	26"	26"	49"	49"	49"	49"	60"	60"	80"	80"
Shanks	1-24"	1-28"	1-24"	1-28"	2-24"	2-28"	2-24"	2-28"	2-24"	2-28"
Spacing	0	0	0	0	40"	40"	52"	52"	72"	72"
Weight	229#	243#	370#	385#	520#	548#	555#	609#	627#	655#
Hitch	Cat. 1	Cat. 1	Cat. 2							
Color Option	Tufline Red Black									
List	\$1,716	\$1,789	\$2,548	\$2,635	\$3,199	\$3,291	\$3,352	\$3,475	\$3,525	\$3,610





DOUBLE BAR SERIES									
MODEL#	3S-24-90	3S-28-90	3S-32-90	3S-24-107	3S-28-107	3S-32-107			
Frame	90"	90"	90"	107"	107"	107"			
Shanks	3-24"	3-28"	3-32"	3-24"	3-28"	3-32"			
Spacing	Adj.	Adj.	Adj.	Adj.	Adj.	Adj.			
Weight	1,160#	1,205#	1,264#	1,222#	1,267#	1,326#			
Hitch	Cat. 2								
Color Option	Tufline Red Black								
List	\$5,857	\$5,990	\$6,180	\$6,038	\$6,171	\$6,362			

New catalog available soon. Please call or email for quote on current pricing.

### **V PLOWS**

### 28" & 32" SHANK MODELS

- Designed for 60 to 200 horsepower tractors Three point lift models

- Category 2 & 3
  7" x 5" Tube Frame
  28" or 32" x 1 1/4" Shanks
  Heat treated points

- All units equipped with shear bolts
  Gauge wheels & tires optional
  Quick Hitch compatible





VP SERIES 28"										
MODEL#	32888	528120	528142	728142	728182	928182	728222	928222	1128222	
Horsepower	60	90-100	90-100	130-150	130-150	160-180	130-150	160-180	210-240	
Shanks	3-28"	5-28"	5-28"	7-28"	7-28"	9-28"	7-28"	9-28"	11-28"	
Frame	88"	120"	142"	142"	182"	182"	222"	222"	222"	
Spacing	20-30"	20"	20-30"	20"	30"	20"	30"	30"	20"	
Weight	1,036#	1,552#	1,618#	1,989"	2,134#	2,504#	2,248#	2,619#	2,990#	
<b>Color Option</b>	Tufline Red Black									
List	\$7,389	\$8,566	\$8,842	\$11,025	\$11,855	\$14,202	\$12,219	\$14,566	\$16,735	

VP SERIES 32"									
MODEL#	33288	532120	532142	732142	732182	932182	732222	932222	1132222
Horsepower	60	90-100	90-100	130-150	130-150	160-180	130-150	160-180	210-240
Shanks	3-32"	5-32"	5-32"	7-32"	7-32"	9-32"	7-32"	9-32"	11-32"
Frame	88"	120"	142"	142"	182"	182"	222"	222"	222"
Spacing	20-30"	20"	20-30"	20"	20"	20"	30"	20"	20"
Weight	1,102#	1,660#	1,726#	2,139#	2,284#	2,695#	2,399#	2,812#	3,224#
Color Option	Tufline Red Black								
List	\$7,552	\$8,817	\$9,092	\$11,376	\$12,207	\$14,655	\$12,571	\$15,019	\$17,469

OPTIONAL EQUIPMENT						
Part #	Description	Weight	List			
GW5KB	Gauge Wheel Kit with 2-9.5L Tires	250#	\$2,541			
13314	Additional Charge for T-1, 28" Shank	N/C	\$467 Per Shank			
13315	Additional Charge for T-1, 32" Shank	N/C	\$530 Per Shank			

New catalog available soon. Please call or email t

### **CULTIPACKERS**

### **CPL SERIES**

- Designed for 18 to 40 horsepower tractors
- 3 Point hitch
- 2" square tube steel main frames 9 1/2" Cast iron packer wheels 1 3/4"ball bearing

- Parking stands
- Category 1 hitch Quick Hitch compatible



CPL SERIES					
MODEL#	CP48L	CP72L			
Width (ft.)	th (ft.) 4' 6'				
Weight	310#	412#			
List	\$1,853	\$2,338			

OPTIONAL EQUIPMENT FOR CPL					
Part #	Description	Weight	List		
SKCP48L	Scraper Kit, CP48L	37#	\$414		
SKCP72L	Scraper Kit, CP72L	53#	\$531		
16319	Tongue Kit, Includes Ball Hitch & Clevis	23#	\$321		
16320	Tongue and Wheel , Includes Tongue Kit, Wheels & Brackets	51#	\$417		

### **BCP SERIES**

- Designed for 40 to 80 horsepower tractors
- 3 Point hitch
- Heavy duty 4" square tube steel main frames
- 16" Cast iron packer wheels
- Heavy duty gang assembly with 1 1/8"ball bearing
- Parking stands
- Category 1 hitch (BCP1816)
  Category 1 2 dual hitch (BCP2416)
  Category 2 hitch (BCP3616)
- Quick Hitch compatible



BCP SERIES						
MODEL # BCP1816 BCP2416 BCP3616						
Width (ft.)	6'	8'	12'			
Weight	1,035#	1,208#	1,885#			
List	\$4,450	\$5,726	\$8,460			

OPTIONAL EQUIPMENT FOR BCP SERIES							
Part #	Description	Weight	List				
15600	Tongue assembly for pull type transport	110#	\$823				
SKBCP1816	Scraper Kit, BCP1816	42#	\$458				
SKBCP2416	Scraper Kit, BCP2416	58#	\$606				
SKBCP3616	Scraper Kit, BCP3616	84#	\$907				

# CULTIPACKERS PRICES HAVE BEEN UPDATED FOR 2024. New catalog available soon. Please call or email for quote on current pricing.


### **DCP SERIES**

- Designed for 40 to 120 horsepower tractors Heavy duty 4" square tube steel main frames Front and Rear roller assemblies


- 16" Cast iron packer wheel
- Heavy duty gang assembly with 1 1/8"ball bearing 4" x 8" Hydraulic Cylinder
  Dual wheels, 9.5L 15 6 ply implement tires



		DCP SERIES		
MODEL#	DCP8	DCP10	DCP12	DCP16
Width (ft.)	8'	10'	12'	16'
Weight	4,025#	4,650#	5,200#	5,730#
Tires (Dual wheels)	9.5L 15 6 ply implement tires			
List	\$19,298	\$21,472	\$23,375	\$25,549



OPTIONAL EQUIPMENT						
Part #	Description	Weight	List			
SKDCP8	Scraper Kit, DCP8	116#	\$1,234			
SKDCP10	Scraper Kit, DCP10	135#	\$1,445			
SKDCP12	Scraper Kit, DCP12	168#	\$1,850			
SKDCP16	Scraper Kit, DCP16	232#	\$2,465			



### **HIGH CAPACITY CARTED HAY RAKE TVR SERIES**

- Clevis hitch Independent rake wheel adjustment Adjustment of the swath width High clearance frame Hydraulic lift and folding



	TVR SERIES		
MODEL#	TVR8	TVR10	TVR12
Horsepower (min.)	30	30	50
# of Finger Wheels	8	10	12
Tine Wheel Diameter (in.)	9/32"	9/32"	9/32"
Minimum Working Width (ft.)	16'9"	17'8"	19'9"
Maximum Working Width (ft.)	19'	20'8"	24'2
Transport Width (ft.)	11'	11'4"	11'6"
Transport Height (ft.)	8'4"	8'4'	8'4"
Swath Width (min-max) (ft.)	32"-83"	32"-83"	32"-83"
Rake Wheel Diameter (in.)	55"	55"	55"
Tires	205/75-15	205/75-15	205/75-15
Light Kit	Optional	Optional	Optional
Weight	1,687#	2,019#	2,295#
List	Ple	ase call for Pricing	

OPTIONAL EQUIPMENT FOR TVR SERIES						
Part #	Description	Weight	List			
TVRCK	Center Kicker Wheel Kit	110#	\$846			



LANDSCAPE RAKES
PRICES HAVE BEEN UPDATED FOR 2024.

New catalog available soon. Please call or email for quote on current pricing. Landscape Rakes

### **LR1 Series**

All models have angle and offset adjustments Designed for 25 to 50 horsepower tractors Tubular constructed frame (4x4) Available in 5', 6' or 7' 1/4" X 12 Rake Tine

Category 1 Quick Hitch compatible

### **LR2 Series**

- All models have angle and offset adjustments Designed for 40 to 90 horsepower tractors Tubular constructed frame (4x4) Available in 6', 7', 8' & 10' 3/8" x 1 1/4" Heavy Duty Rake Tine Category 1 & 2 Quick Hitch compatible





	LR1 SERIES & LR2 SERIES						
MODEL#	LR160	LR172	LR184	LR272	LR284	LR296	LR2120
Width (ft.)	5'	6'	7'	6'	7'	8'	10'
Weight	348#	382#	405#	475#	525#	575#	650#
Hitch	Cat.1	Cat.1	Cat.1	Cat.1&2	Cat.1&2	Cat.1&2	Cat.1&2
Color Option	Tufline Red Black	Tufline Red Black	Tufline Red Black	Tufline Red Black	Tufline Red Black	Tufline Red Black	Tufline Red Black
List	\$1,960	\$2,087	\$2,178	\$2,959	\$3,275	\$3,594	\$3,909

	OPTIONAL EQUIPMENT		
Part #	Description	Weight	List
14677	LR1 Gauge Wheel Kit -Includes 2 Mounting Brackets & Tires	78#	\$696
16581	LR2 Gauge Wheel Kit -Includes 2 Mounting Brackets & Tires	84#	\$696
13256	LR1 & LR2 Hydraulic Cylinder & Hose Kit (Consists of: 2-6 ft. Hoses, and 1-3x8 Cylinder)	28#	\$519

New catalog available soon. Please call or email for quote on current pricing. GRADER BLADES

### **GB1 SERIES**

Designed for 30 to 60 horsepower All models have manual angle, tilt and offset adjustments Tubular constructed frame (4x4)

Category 1

GB1 SERIES							
MODEL#	GB160	GB172	GB184				
Width (ft.)	5'	6'	7'				
Weight	386#	403#	437#				
Adjustments	Mar	nual angle, tilt & of	ffset				
Hitch	Cat.1	Cat.1	Cat.1				
Color Option	Tufline Red Black	Tufline Red Black	Tufline Red Black				
List	\$2,179	\$2,255	\$2,336				





## **GB4 SERIES**

Designed for 40 to 80 horsepower

All models have manual angle, tilt and offset adjustments Optional Hydraulic offset only (see below 13256) Tubular constructed frame (4x4) Category 1 & 2 dual hitch

### **GB4HR SERIES**

Designed for 40 to 80 horsepower Hydraulic tilt and angle, manual offset standard Optional Hydraulic offset (see below 13256) Tubular constructed frame (6x4) with pivot shaft 2 7/8" Category 1 & 2 dual hitch



GB4 SERIES & GB4HR								
MODEL#	GB472	GB484	GB496	GB472HR	GB484HR	GB496HR		
Width (ft.)	6'	7'	8'	6'	7'	8'		
Weight	548#	576#	652#	715#	765#	840#		
Adjustments	Manu	al angle, tilt and	loffset	Manual offset; Hydraulic tilt and angle				
Hitch	Cat.1 & 2	Cat.1 & 2	Cat.1 & 2	Cat.1 & 2	Cat. 1 & 2	Cat.1 & 2		
Color Option	Tufline Red Black	Tufline Red Black	Tufline Red Black	Tufline Red Black	Tufline Red Black	Tufline Red Black		
List	\$2,964	\$3,082	\$3,221	\$4,364	\$4,675	\$5,082		





# GRADER BLADES HAVE BEEN UPDATED FOR 2024.

New catalog available soon. Please call or email for quote on current pricing. **GB5 SERIES** 

Designed for 60 to 100 horsepower
Five square tubing frame, 3/8" thick moldboard
Manual Tilt, angle and offset adjustments
Hydraulic, or combination adjustment optional kits optional
Ratchet standard
Category 2 & 3



\*Shown with hydraulic tilt and angle. Manual offset\*

GB5 SERIES									
MODEL#	L# GB584 GB596 GB5108								
Width (ft.)	7'	8'	9'						
Weight	1,144#	1,198#	1,242#						
Adjustments		Manual angle, tilt & offse	et						
Hitch	Cat. 2 & 3	Cat. 2 & 3	Cat. 2 & 3						
<b>Color Option</b>	Tufline Red Black	Tufline Red Black	Tufline Red Black						
List	\$5,640	\$5,749	\$5,976						

OPTIONAL EQUIPMENT								
Part #	Description	Weight	List					
13413	Skid Shoes Set for GB472, GB484, GB472HR and GB484HR	25#	\$369					
13760	Skid Shoes Set for GB496 and GB496HR	25#	\$384					
13256	Hydraulic Cylinder & Hose Kit for GB1, GB4 & GB4HR Series (Consists of: 2-6 ft. Hoses, 3x8 Cylinder)	28#	\$515					
13584	3 Way Hydraulic Adjustment Kit - GB5 Only	105#	\$1,806					
13585	2 Way Hydraulic - GB5 Only	90#	\$1,198					
13586	1 Hydraulic Adjustment Kit - GB5 Only	99#	\$900					
13502	Skid Shoes for GB5	28#	\$416					





### LP1 SERIES

- Ideal for large lots and driveways
- Designed for 25 to 65 horsepower tractors
- Category 1 hitch on 5' and 6' models
- Category 1 & 2 dual hitch on 7' and 8' models
- 12 1/2" x 1/4" side plates
- Reversible 6" cutting edges
- Quick Hitch compatible

	LP1 SERIES								
MODEL#	LP160	LP172	LP184	LP196					
Width (ft.)	5'	6'	7'	8'					
Weight	394#	532#	598#	642#					
Hitch	Cat. 1	Cat. 1	Cat. 1	Cat. 1					
Color Option	Tufline Red Black	Tufline Red Black	Tufline Red Black	Tufline Red Black					
List	\$2,190	\$2,333	\$2,487	\$2,630					



### LP2 SERIES Temporarily Suspended Please call for Pricing

- Ideal for gravel road reconditioning
- Designed for 40 to 110 horsepower tractors
- Category 1 & 2 dual hitch on 7' and 8' models
- Category 2 hitch on 10' model 18" x 1/4" side plates
- Reversible 6" cutting edges
- Quick Hitch compatible

### **LP3 SERIES**

- Ideal for gravel road reconditioning
- Designed for 50 to 120 horsepower tractors
- Category 1 & 2 dual hitch on 7' and 8' models
- Category 2 hitch on 10' model
- 3/8" X 20" X 60" Adjustable side plates
- Shanks come standard
- Reversible 6" cutting edges
- Replaceable skid shoes
- Quick Hitch compatible





LP2 SERIES & LP3 SERIES								
MODEL#	LP284	LP296	LP2120	LP384	LP396	LP3120		
Width (ft.)	7'	8'	10'	7'	8'	10'		
Shanks	N/A	N/A	N/A	4	6	8		
Side Plate	18" x 1/4"	18" x 1/4"	18" x 1/4"	3/8" x 20" x 60" Adjustable	3/8" x 20" x 60" Adjustable	3/8" x 20" x 60" Adjustable		
Weight	785#	895#	955#	998#	1,110#	1,254#		
Hitch	Cat.1 & 2	Cat.1 & 2	Cat. 2	Cat.1 & 2	Cat.1 & 2	Cat. 2		
<b>Color Option</b>	Tufline Red Black	Tufline Red Black	Tufline Red Black	Tufline Red Black	Tufline Red Black	Tufline Red Black		
List Ten	nporarily Suspe	nded Please Ca	all for Pricing	\$5,033	\$5,310	\$5,872		

BOXNSWASPERIOSBAYAJIABLE soon. Please call or email for quote on current pricing.

### **Temporarily Suspended**

- Light weight scrapers
  Designed for 20 to 40 horsepower tractors
  3/16" X 17" X 26" end plates
- Dual 3/8" x 6" Reversible cutting edge
- Category 1
- Quick Hitch compatible Adjustable scarifier shanks



BB0 SERIES										
MODEL#	BBO48	BB060	BB072							
Width (ft.)	4'	5'	6'							
Shanks	3	4	5							
Weight	269#	336#	405#							
LD. CAP.	11.2 cu.ft.	14.0 cu.ft.	16.8 cu.ft.							
Hitch	Cat. 1	Cat. 1	Cat. 1							
<b>Color Option</b>	Tufline Red Black	Tufline Red Black	Tufline Red Black							
List	Please	e call for Pricing								

### **TB1 SERIES**

- Medium weight scrapers
- Designed for 25 to 50 horsepower tractors 3/8" X 17" X 24" end plates
  Dual 3/8" x 6" Reversible Cutting Edge

- Category 1
  Quick hitch compatible
  Adjustable Scarifier Shanks



		TB1 SERIES		
MODEL#	TB160	TB166	TB172	TB184
Width (ft.)	5'	5'6"	6'	7'
Shanks	5	6	6	8
Weight	509#	540#	586#	669#
LD. CAP.	14.17 cu.ft.	15.58 cu.ft.	17.0 cu.ft.	19.8 cu.ft.
Hitch	Cat. 1	Cat. 1	Cat. 1	Cat. 1
<b>Color Option</b>	Tufline Red Black	Tufline Red Black	Tufline Red Black	Tufline Red Black
List	\$2,073	\$2,180	\$2,242	\$2,481

### TB2 SERIES

- Heavy duty scrapers
  Designed for 40 to 70 horsepower tractors
  3/8" X 18" X 28" end plate
  Dual 3/8" x 6" Reversible Cutting Edge
  Category 1 Quick hitch on 6' models
  Category 1 & 2 dual Quick hitch on 6' 1/2", 7' & 8' models
  Adjustable Scarifier Shanks



New catalog available soon. Please call or email for quote on current pricing.

### **TB25 SERIES**

- Designed for 50 to 80 horsepower tractors 1/2" X 18" X 33" End Plates standard
- 1/4" Hinged Moldboard
- Category 1 & 2 Quick Hitch Notched, 3 position scarifier shanks



TB2 SERIES & TB25 SERIES								
MODEL#	TB272	TB278	TB284	TB296	TB2572	TB2584	TB2596	
Width (ft.)	6'	6'6"	7'	8'	6'	7'	8'	
Shanks	6	7	8	9	7	8	9	
Weight	661#	786#	841#	904#	790#	885#	1,010#	
LD. CAP.	21.0 cu.ft.	22.75 cu.ft.	24.5 cu.ft.	28.0 cu.ft.	21.0 cu.ft.	24.5 cu.ft.	28.0 cu.ft.	
Hitch	Cat. 1	Cat.1 & 2						
<b>Color Option</b>	Tufline Red Black							
List	\$2,728	\$2,960	\$3,133	\$3,372	\$3,440	\$3,765	\$4,089	

### **HYDRAULIC BOX SCRAPERS**

### **TB30 SERIES**

- Hydraulic retractable box scrapers
- Designed for 50 to 75 horse power tractors
- Includes hydraulic cylinder and hose kit
  TB30 Hydraulic Low Back 3/8" X 18" X 36" End Plates
- 5/8" Wall thickness scarifier bar
- Quick Hitch



### **TB40 SERIES**

- Hydraulic retractable box scrapers
- Designed for 50 to 100 horse power tractors
- Includes hydraulic cylinder and hose kit TB40 Hydraulic High Back 1/2" X 33" X 43" End Plates
- 5/8" Wall thickness scarifier bar
- Quick Hitch



	TB30 SERIES & TB40 SERIES								
MODEL#	TB3060H	TB3066H	TB3072H	TB3078H	TB3084H	TB3096H	TB4078H	TB4084H	TB4096H
Width (ft.)	5'	5'6"	6'	6'6"	7'	8'	6'6"	7'	8'
Shanks	6	6	6	8	8	8	8	8	8
Weight	725#	772#	815#	1,016#	1,052#	1,146#	1,160#	1,200#	1,310#
LD. CAP.	21.8 cu.ft.	24.0 cu.ft	26.2 cu.ft.	28.3 cu.ft.	30.5 cu.ft.	34.9 cu.ft.	32.0 cu.ft.	34.5 cu.ft	39.4 cu.ft.
Hitch	Cat. 1	Cat. 1	Cat. 1	Cat.1 & 2					
Color Option	Tufline Red Black	Tufline Red Black	Tufline Red Black	Tufline Red Black	Tufline Red Black	Tufline Red Black	Tufline Red Black	Tufline Red Black	Tufline Red Black
List	\$4,122	\$4,212	\$4,494	\$4,767	\$4,899	\$5,154	\$5,266	\$5,342	\$5,562

# EXTRA CAPACITY CELAPTES BEEN UPDATED FOR 2024.

New catalog available soon. Please call or email for quote on current pricing.

### **PHB SERIES**

### **EXTRA CAPACITY BOX SCRAPERS**

- Ideal for poultry house and dairy barn cleaning
- Designed for 50 to 75 horsepower tractors
- 7' & 8' Models
- End Plates: 1/4" X 25 1/2" X 36" (7' & 8') End Plates: 3/8" X 25 1/2" X 36" (9')
- Reversible cutting edge (Front Only)
  Category 1 & 2 Quick Hitch
  Brackets for skid shoes (Standard)

- Skid shoes (Optional)



### **CBS SERIE EXTRA CAPACITY HEAVY DUTY BOX SCRAPER**

- Designed for 35 to 120 horse power tractors
- 4" square tube, 3/8" end plates, & 1/4" moldboard Reversible cutting edge (Front Only) 3/8" X 25 1/2" X 36" END PLATE Category 1 & 2 Quick Hitch 7' & 8' Category 2 & 3 Quick Hitch 10' & 12'



PHB SERIES & CBS SERIES								
MODEL#	PHB84	PHB96	PHB108	CBS84	CBS96	CBS120	CBS144	
Width (ft.)	7'	8'	9'	7'	8'	10'	12'	
Weight	684#	748#	849#	725#	815#	1,010#	1,205#	
LD. CAP.	44 cu.ft.	D) Purft	36 cu.ft.	36 cu.ft.	44 cu.ft.	50 cu.ft.	60 cu.ft.	
Hitch	Can. 1 & 2	Cat. 1 & 2	Cat.1 & 2	Cat.1 & 2	Cat.1 & 2	Cat. 2 & 3	Cat. 2 & 3	
Color Option	Tulline Red Black	Tufline Red Black	Tufline Red Black	Industrial Yellow	Industrial Yellow	Industrial Yellow	Industrial Yellow	
List Tem	porarily Suspe	nded Please C	Call for Pricing	\$2,861	\$3,097	\$3,528	\$4,015	

	OPTIONAL EQUIPMENT		
Part #	Description	Weight	List
SSPHB	Skid Shoes Set	20#	\$188

New catalog available soon. Please call or email for quote on current pricing.

### WHEELED BOX SCRAPERS

DS1 SERIES
Hydraulic wheeled box scraper
Designed for 35 to 120 horsepower tractors
4" square tube, 3/8" end plates, & 1/4" moldboard
Reversible cutting edge (Front Only)
Tongue jack & safety chain - standard
Hydraulic cylinder, hoses kit, and tires included
3/8" X 25 1/2" X 36" End Plate
Tilt option available



DS1 SERIES								
MODEL#	DS196	DS1120	DS1144					
Width (ft.)	8'	10'	12'					
Weight	1,300#	1,450#	1,600#					
LD. CAP.	44 cu.ft.	50 cu.ft.	60 cu.ft.					
Hitch	Draw Pin	Draw Pin	Draw Pin					
Tilt	Optional	Optional	Optional					
List	\$7,416	\$7,568	\$8,296					
	DS1 TIL	T SERIES						
MODEL#	DS196T	DS1120T	DS1144T					
Weight w/Tilt	1,335#	1,485#	1,635#					
List w/Tilt	\$8,026	\$8,219	\$8,486					

	OPTIONAL EQUIPMENT		
Part #	Description	Weight	List
15346	Light Kit	20#	\$773



New catalog available soon. Please call or email for quote on current pricing.

### **ROTARY TILLER COMPACT SERIES**

- RTC SERIES

  Designed for 15 -35 horsepower
  Gear Driven Transmission
  Blades per Flange
  PTO with Slip Clutch
  Powder Coat Paint

  "Tilling Donth

- 6" Tilling Depth

RTC SERIES								
MODEL#	RTC40	RTC48	RTC60					
Cut Width (in.)	39"	48"	57"					
Blades	24	30	36					
Drive	Gear	Gear	Gear					
Rotati	Forward	Forward	Forward					
Weig	330#	365#	395#					
Lis	Please	Call for P	ricing					



### MEDIUM DUTY S RIE RTM SERIES

- Designed for 30 60 house Gear Driven Transmission Large Diameter Rotor 6 Blades per Flange PTO with Slip Clutch Powder Coat Paint 8" Tilling Depth epower

### RTR SERIES

- Designed for 30 60 horsepower Reverse Rotation Gear Driven Transmission Large Diameter Rotor 6 Blades per Flange PTO with Slip Clutch Powder Coat Paint 8" Tilling Depth



RTM SERIES & RTR SERIES										
MODEL#	MODEL# RTM50 RTM60 RTM66 RTM72 RTM84 RTR60 RTR7									
Cut Width (in.)	49"	57"	65"	73"	81"	57"	73"			
Blades	36	42	48	54	60	42	54			
Drive	Gear	Gear	Gear	Gear	Gear	Gear	Gear			
Rotation	Forward	Forward	Forward	Forward	Forward	Reverse	Reverse			
Weight	520#	545#	600#	650#	710#	545#	650#			

**Please Call for Pricing** List

### SF500 SERIES

### ATV SPREADER

- Pull type
- Wheel driven
- Adjustable spreading angle right, left, or straight
- Engage, disengage lever
- Wide Wheel base for stability
- Wide pneumatic tires
- 1 7/8" Ball coupler hitch standard, 2" coupler optional
- Spreader veins, spreader plate and open & close plates are stainless

SF SERIES								
Model # SF500T SF500TP SF500TSS								
Hoper Material	Metal	Poly	Stainless					
Capacity	*600#*	*600#*	*600#*					
Weight	225#	225#	225#					
List	\$2,513	\$3,073	\$3,276					

Model #	SF500T	SF500TP	SF500TSS
<b>Hoper Material</b>	Metal	Poly	Stainless
Capacity	*600#*	*600#*	*600#*
Weight	225#	225#	225#
List	\$2,513	\$3,073	\$3,276



\*\*Capacity may vary depending on material density.\*\*

### **OPTIONAL EQUIPMENT** Part # **Description** Weight List 14623 2" Ball Receiver Hitch 2# \$59 16594 **Articulating Agitator** 2# \$59



**Articulated Agitator** 

### **ATV DISC Temporarily Suspended ATVD SERIES 2**

- Designed for 300 & 400 cc ATVS
- 52" Cutting width 2" Square tubing main frame
- Adjustable gang angle 16" Notched disc blades with sealed bearings
- Ratchet lift for transport & depth control 1 7/8" Ball coupler hitch, 2" coupler optional



Standard Agitator



ATVD SERIES 2					
Model #	ATVD78162				
Cut Width (in.)	52"				
Blades	8-16"				
Weight	347#				
List	Please call for Pricing				

	OPTIONAL EQUIPMENT					
Part #	Part # Description					
14623	2" Ball Receiver Hitch	\$59				



### **COMPACT MODELS**

### LIFT TANDEM DISC HARROWS

### TGE SERIES

- Designed for 15 to 28 horsepower tractors
- 4' & 5' 6" Cutting widths
- 2" Square tube main frame

- Adjustable gang cutting angles
  7 1/2" Blade spacing
  Flanged mounted ball bearings
  16" or 18" Notched blades standard
  Category 1 Quick Hitch
- 1" Square axle



		TGE SERIES		
MODEL#	1TGE71216BF	1TGE71218BF	1TGE71616BF	1TGE71618BF
Cut Width (ft.)	4'	4'	5'6"	5'6"
Blades	12-16"	12-18"	16-16"	16-18"
Spacing (in.)	7 1/2"	7 1/2"	7 1/2"	7 1/2"
Weight	365#	385#	443#	473#
Hitch	Cat. 1	Cat. 1	Cat. 1	Cat. 1
Color Option	Tufline Red Black	Tufline Red Black	Tufline Red Black	Tufline Red Black
List	\$2,238	\$2,288	\$2,523	\$2,573

### TME SERIESLIFT TANDEM DISC HARROWS **ECONOMY Temporarily Suspended Please Call** for Pricing and Availability

- Designed for 20 to 35 horsepower tractors
- Available in 5' 6", 6' 8" & 6' 4" cutting widths
- Adjustable gang cutting angles
- 7 1/2" or 9" blade spacing
- 1" Axle, ball bearing
- 18" Notched blade standard
- Category 1
- Quick Hitch compatible
- Optional equipment- see page 25



TME SERIES							
MODEL#	1TME71618BF	1TME72018BF	1TME91618BF				
Cut Width (ft.)	5' 6"	6' 8"	6' 4"				
Blades	16-18"	20-18"	16-18"				
Spacing (in.)	7 1/2"	ISPEND	9"				
Weight	606#	708#	647#				
Hitch	Cat. 1	Cat. 1	Cat. 1				
Color Option	Tufline Red Black	Tufline Red Black	Tufline Red Black				
List	Temporarily	Suspended Please Call	for Pricing				



### **UTILITY MODELS**

### **THE SERIES**

### LIFT TANDEM DISC HARROWS

- Designed for 25 to 45 horsepower tractors
  Available in 5' 6", 6' 4" and 6' 8" cutting widths
  3" Square tubing frame
  Flangette ball bearings
  Or pillow block ball bearings
  18" notched blades on 1" axle models
  18" or 20" notched blades on 1 1/8" models
  Adjustable gang cutting angles
  Plain blades optional
  Category 1

- Category 1
  Quick Hitch compatible
- Optional equipment- see page 25



THE SERIES 1" AXLE WITH FLANGE BEARING								
MODEL#	1THE71618BF	1THE72018BF	1THE91618BF	1THE971818BF				
Cut Width (ft.)	5' 6"	6' 8"	6' 4"	6' 8"				
Blades	16-18"	20-18"	16-18"	18-18"				
Spacing (in.)	7 1/2"	7 1/2"	9"	9 - 7 1/2"				
Weight	659#	732#	718#	736#				
Hitch	Cat. 1	Cat. 1	Cat. 1	Cat. 1				
<b>Color Option</b>	Tufline Red Black	Tufline Red Black	Tufline Red Black	Tufline Red Black				
List	\$3,257	\$3,506	\$3,376	\$3,414				

	THE SERIES 1 1/8" AXLE W/PILLOW BLOCK BEARING						
MODEL#	THE71618PB	THE72018PB	THE72020PB	THE91618PB	THE91620PB	THE971818PB	THE971820PB
Cut Width (ft.)	5' 6"	6' 8"	6' 8"	6' 4"	6' 4"	6' 8"	6' 8"
Blades	16-18"	20-18"	20-20"	16-18"	16-20"	18-18"	18-20"
Spacing (in.)	7 1/2"	7 1/2"	7 1/2"	9"	9"	9 - 7 1/2"	9 - 7 1/2"
Weight	695#	765#	825#	750#	798#	768#	789#
Hitch	Cat. 1	Cat. 1	Cat. 1	Cat. 1	Cat. 1	Cat. 1	Cat. 1
Color Option	Tufline Red Black	Tufline Red Black	Tufline Red Black	Tufline Red Black	Tufline Red Black	Tufline Red Black	Tufline Red Black
List	\$3,862	\$4,188	\$4,349	\$4,032	\$4,141	\$4,208	\$4,322



### **UTILITY MODELS**

### **TH SERIES**

- LIFT TANDEM DISC HARROWS
  Designed for 35 to 55 horsepower tractors
  Available in 6' 4", 6' 8" and 8' cutting widths
- Notched blades standard/plain blades optional
- 3" Heavy square tube main frame 1 1/8" High Strength Axles

- Pillow block bearings Adjustable gang cutting angles
- Category 1
- Quick Hitch compatible
- Optional equipment- see page 25



TH SERIES 20" BLADES								
MODEL#	TH91620B	TH72020B	TH971820B	TH72420B	TH92020B	TH972220B		
Cut Width (ft.)	6' 4"	6' 8"	6' 8"	8'	8'	8'		
Blades	16-20"	20-20"	18-20"	24-20"	20-20"	22-20"		
Spacing (in.)	9"	7 1/2"	9 - 7 1/2"	7 1/2"	9"	9 - 7 1/2"		
Weight	890#	942#	915#	1,038#	968#	1,005#		
Hitch	Cat. 1							
Color Option	Tufline Red Black							
List	\$3,911	\$4,324	\$4,105	\$4,754	\$4,467	\$4,563		

TH SERIES 22" BLADES						
MODEL#	TH91622B	TH72022B	TH971822B	TH72422B	TH92022B	TH972222B
Cut Width (ft.)	6' 4"	6' 8"	6' 8"	8'	8'	8'
Blades	16-22"	20-22"	18-22"	24-22"	20-22"	22-22"
Spacing (in.)	9"	7 1/2"	9 - 7 1/2"	7 1/2"	9"	9 - 7 1/2"
Weight	933#	1,002#	969#	1,118#	1,026#	1,069
Hitch	Cat. 1	Cat. 1				
Color Option	Tufline Red Black	Tufline Red Black				
List	\$4,391	\$4,835	\$4,563	\$5,370	\$4,980	\$5,172

### **ROLLER BASKET OPTION**

### FOR TH SERIES DISC HARROWS

- Adjustable height and down pressure
- Heavy duty shock absorbing springs
- Spring loaded down pressure
- 14" Diameter baskets



TH ROLLER BASKET					
Model #	Model Kit Fit	Baskets	Width (in.)	Weight	List
RB1276	TH series - 6' 4" cut	1-90"	96"	254#	\$2,243
RB1280	TH series - 6' 8" cut	1-90"	96"	254#	\$2,243
RB1296	TH series - 8' cut	2-54"	117"	365#	\$2,718



# OPTIONAL EQUIPMENT FOR TGE, TME, THE & TH SERIES

REGULAR SCRAPER KIT TME, THE & TH 3 POINT DISC					
Model #	Model Kit Fit	Weight	List		
RSK716	THE716, TME716	65#	\$764		
RSK916	THE916, TME916, TH916	72#	\$782		
RSK720	THE720, TME720, TH720	82#	\$824		
RSK9718	THE9718, TME9718, TH9718	80#	\$882		
RSK724	TH724, TH920	110#	\$901		
RSK920	TH920	102#	\$975		
RSK9722	TH9722	94#	\$1,034		

	HEAVY SCRAPER KIT THE & TH 3 PO	INT DISC	
Model #	Model Kit Fit	Weight	List
SK916	TH916, THE916	157#	\$1,295
SK9718	TH9718, THE9718	173#	\$1,365
SK720	TH720, THE720	177#	\$1,465
SK724	TH724	190#	\$1,638
SK920	TH920	192#	\$1,472
SK9722	TH9722	209#	\$1,582

OPTIONAL EQUIPMENT FOR THE & TH 3 POINT DISC					
Part #	Description	Weight	List		
T70316	Outrigger Kit with 16" plain blades 42#	42#	\$395		
T70318	Outrigger Kit with 18" plain blades 46#	46#	\$417		
	Plain Blades		\$5 per blade		







### **HEAVY DUTY MODELS**

### **TL43 SERIES**

### LIFT TANDEM DISC HARROWS

- Designed for 45 to 80 horsepower tractors Available in 6'4", 6' 8" or 8' cutting widths 4" x 3" Tube frame

- Adjustable gang cutting angles
  Triple sealed ball bearings
  Heavy tube gang hanger
  1 1/8" Gang axles
  Notched blades standard
  Plain blades optional

- Category 1 & 2
  Quick Hitch compatible



TL43 SERIES 20" BLADES						
MODEL#	TL4391620	TL43971820	TL4372020	TL4392020	TL43972220	TL4372420
Cut Width (ft.)	6' 4"	6' 8"	6' 8"	8'	8'	8'
Blades	16-20"	18-20"	20-20"	20-20"	22-20"	24-20"
Spacing (in.)	9"	9 - 7 1/2"	7 1/2"	9"	9 - 7 1/2"	7 1/2"
Weight	1,163#	1,189#	1,258#	1,318#	1,361#	1,404#
Hitch	Cat. 1 & 2					
Color Option	Tufline Red Black					
List	\$4,888	\$5,116	\$5,289	\$5,469	\$5,591	\$5,765

TL43 SERIES 22" BLADES						
MODEL#	TL4391622	TL43971822	TL4372022	TL4392022	TL43972222	TL4372422
Cut Width (ft.)	6' 4"	6' 8"	6' 8"	8"	8"	8"
Blades	16-22"	18-22"	20-22"	20-22"	22-22"	24-22"
Spacing (in.)	9"	9 - 7 1/2"	7 1/2"	9"	9 - 7 1/2"	7 1/2"
Weight	1,247#	1,303#	1,342#	1,422#	1,475#	1,513#
Hitch	Cat. 1 & 2					
Color Option	Tufline Red Black					
List	\$5,373	\$5,677	\$5,894	\$6,071	\$6,267	\$6,455







New catalog available soon. Please call or email for quote on current pricing.

### **OPTIONAL EQUIPMENT FOR TL43**





OPTIONAL EQUIPMENT FOR TL43 SERIES					
Part #	Description	Weight	List		
T70316	Outrigger Kit with 16" plain blades 42#	42#	\$395		
T70318	Outrigger Kit with 18" plain blades 46#	46#	\$417		
13187	Regreasable Bearings TL43 Series ONLY		\$49 per bearing		
11476	Balk Breaker Assembly with Point	27#	\$391		
	Plain Blades		\$5 per blade		

HE/	HEAVY SCRAPER KIT TL43 SERIES 3 POINT DISC					
Model #	Model Kit Fit	Weight	List			
SK91643	TL43-91620 OR TL43-91622	165#	\$1,303			
SK971843	TL43-971820 OR TL43-971822	176#	\$1,380			
SK72043	TL43-72020 OR TL43-72022	190#	\$1,472			
SK92043	TL43-92020 OR TL43-92022	195#	\$1,492			
SK972243	TL43-972220 OR TL43-972222	204#	\$1,568			
SK72443	TL43-72420 OR TL43-972422	215#	\$1,657			



# ROLLER BASKET OPTION FOR TL43 SERIES DISC HARROWS Adjustable height and down pressure

Heavy duty shock absorbing springs

Spring loaded down pressure

**RB1396** 

14" Diameter baskets



**TL43 ROLLER BASKET** Model # **Model Kit Fit** List **Baskets** Width Weight **RB1376** TL43 series - 76" cut 1-90" 96" 254# \$2,243 **RB1380** TL43 series - 80" cut 1-90" 96" 254# \$2,243 TL43 series - 96" cut 117" **RB1396** 2-54" 365# \$2,718



New catalog available soon. Please c

### **HEAVY DUTY MODELS**

### **T4X SERIES**

### **HEAVY LIFT TANDEM DISC HARROWS**

- Designed for 50 to 80 horsepower tractors Available in 8', 9' 6" cutting widths

- 4" Square tube frame
  Adjustable gang cutting angles
  Notched blades standard/plain blades optional
  Triple sealed ball bearings
- Heavy tube gang hangers 1 1/8" Gang axles

- Category 2
  Quick Hitch compatible



	1	4X SERIES 20" BLA	DES	
MODEL#	T4X92020B	T4X972220B	T4X92420B	T4X972620B
Cut Width (ft.)	8'	8'	9' 6"	9' 6"
Blades	20-20"	22-20"	24-20"	26-20"
Spacing (in.)	9"	9 - 7 1/2"	9"	9 - 7 1/2"
Weight	1,445#	1,520#	1,594#	1,663#
Hitch	Cat. 2	Cat. 2	Cat. 2	Cat. 2
Color Option	Tufline Red Black	Tufline Red Black	Tufline Red Black	Tufline Red Black
List	\$6,077	\$6,374	\$6,623	\$6,913

		T4X SERIES 22" BLA	DES	
MODEL#	T4X92022B	T4X972222B	T4X92422B	T4X972622B
Cut Width (ft.)	8'	8'	9' 6"	9' 6"
Blades	20-22"	22-22"	24-22"	26-22"
Spacing (in.)	9"	9 - 7 1/2"	9"	9 - 7 1/2"
Weight	1,517#	1,591#	1,666#	1,741#
Hitch	Cat. 2	Cat. 2	Cat. 2	Cat. 2
Color Option	Tufline Red Black	Tufline Red Black	Tufline Red Black	Tufline Red Black
List	\$6.483	\$6.821	\$7.110	\$7.441

	OPTIONAL EQUIPMENT FOR T4X		
Part #	Description	Weight	List
T70316	Outrigger Kit with 16" plain blades 42#	42#	\$395
T70318	Outrigger Kit with 18" plain blades 46#	46#	\$417
13187	Regreasable Bearings		\$49 per bearing
11476	Balk Breaker Assembly with Point	27#	\$391
	Plain Blades		\$5 per blade

HEAVY SCRAPER KIT FOR T4X						
Model #	Model Kit Fit	Weight	List			
SK9204X	T4X920	200#	\$1,497			
SK9244X	T4X924	215#	\$1,679			
SK97224X	T4X9722	210#	\$1,577			
SK97264X	T4X9726	230#	\$1,728			





### **HL SERIES**

### **HEAVY LIFT TANDEM DISC HARROWS**

- Designed for 60 to 100 horsepower tractors 1 1/2" Hi strength gang axles Avail. in 8', 9' 6" and 10' 6"cutting widths

- 5" X 3" Tube frame
- Gang angle adjustable Notched blades standard Plain blades optional
- Trunnion triple sealed ball bearings
- Heavy tube gang hangers
- Category 2 Quick Hitch compatible



	H	IL SERIES 22" BLAD	ES	
MODEL#	HL92022B	HL92422B	HL102022B	HL102422B
Cut Width (ft.)	8'	9' 6"	9' 6"	10' 6"
Blades	20-22"	24-22"	20-22"	24-22"
Spacing (in.)	9"	9"	10 1/2"	10 1/2"
Weight	1,924#	2,118#	1,976#	2,180#
Hitch	Cat. 2	Cat. 2	Cat. 2	Cat. 2
Color Option	Tufline Red Black	Tufline Red Black	Tufline Red Black	Tufline Red Black
List	\$8,858	\$9,758	\$9,468	\$9,877

	H	L SERIES 24" BLAD	ES	
MODEL#	HL92024B	HL92424B	HL102024B	HL102424B
Cut Width (ft.)	8'	9' 6"	9' 6"	10' 6"
Blades	20-24"	24-24"	20-24"	24-24"
Spacing (in.)	9"	9"	10 1/2"	10 1/2"
Weight	2,144#	2,382#	2,198#	2,445#
Hitch	Cat. 2	Cat. 2	Cat. 2	Cat. 2
Color Option	Tufline Red Black	Tufline Red Black	Tufline Red Black	Tufline Red Black
List	\$9,728	\$10,816	\$10,352	\$10,937

OPTIONAL EQUIPMENT HL SERIES						
Part #	Description	Weight	List			
T70318	Outrigger Kit with 18" blades	46#	\$395			
T70320	Outrigger Kit with 20" blades	52#	\$417			
13188	Regreasable Bearings		\$49 per bearing			
	Plain Blades		\$5 per blade			
11476	Balk Breaker Assembly with Point	27#	\$391			

HEAVY SCRAPER KIT HL 3 POINT DISC						
Model #	Model Kit Fit	Weight	List			
SK920HL	HL920	198#	\$1,532			
SK1020HL	HL1020	218#	\$1,556			
SK924HL	HL924	225#	\$1,696			
SK1024HL	HL1024	242#	\$1,746			





# OPTIONAL EQUIPMENT PRICES HAVE BEEN UPDATED FOR 2024.

New catalog available soon. Please call or email for quote on current pricing.

# OPTIONAL ROLLER BASKET FOR T4X & HL

T4X ROLLER BASKET						
Model #	Model Kit Fit	Baskets	Width	Weight	List	
RB1408	T4X series - 8' cut**	2-54	117"	365#	\$2,796	
RB1409	T4X series - 9'6" cut**	2-60"	129"	425#	\$3,215	
RB1410	T4X series - 10'6" cut**	2-66"	141"	585#	\$3,774	

HL ROLLER BASKET						
Model #	Model Kit Fit	Baskets	Width	Weight	List	
RB1408	HL series - 8' cut**	2-54	117"	365#	\$2,796	
RB1409	HL series - 9'6" cut**	2-60"	129"	425#	\$3,215	
RB1410	HL series - 10'6" cut**	2-66"	141"	585#	\$3,774	







New catalog available soon. Please call or email for quote on current pricing.

### **TLO SERIES**

### **3-POINT OFFSET DISC HARROW**

- Designed for 35 to 75 horsepower tractors

- 3" Square tube frame
  Adjustable gang cutting angles
  Front to rear leveling for side draft control
  Notched blades standard/plain blades optional
- 1 1/8" Square hi strength gang axles
- Blade scrapers optional Category 1 & 2 Quick Hitch compatible



TLO91822

TLO SERIES 20" BLADES						
MODEL#	TLO91420	TLO91620	TLO91820	TLO92020	TLO92220	
Cut Width (ft.)	5' 3"	6'	6' 8"	7' 6"	8' 4"	
Blades	14-20"	16-20"	18-20"	20-20"	22-20"	
Spacing (in.)	9"	9"	9"	9"	9"	
Weight	996#	1,101#	1,185#	1,250#	1,318#	
Hitch	Cat. 1 & 2					
<b>Color Option</b>	Tufline Red Black					
List	\$4,641	\$4,987	\$5,325	\$5,589	\$5,880	

	TLO SERIES 22" BLADES						
MODEL#	TLO91422	TLO91622	TLO91822	TLO92022	TLO92222		
Cut Width (ft.)	5' 3"	6'	6' 8"	7' 6"	8' 4"		
Blades	14-22"	16-22"	18-22"	20-22"	22-22"		
Spacing (in.)	9"	9"	9"	9"	9"		
Weight	1,052#	1,165#	1,257#	1,330#	1,406#		
Hitch	Cat. 1 & 2	Cat. 1 & 2	Cat. 1 & 2	Cat. 1 & 2	Cat. 1 & 2		
<b>Color Option</b>	Tufline Red Black	Tufline Red Black	Tufline Red Black	Tufline Red Black	Tufline Red Black		
List	\$4,932	\$5,318	\$5,699	\$6,004	\$6,335		



TLO91822



New catalog available soon. Please call or e

### **LO40 SERIES**

### **HEAVY LIFT OFFSET DISC HARROW**

- Designed for 60 to 120 horsepower tractors
  Available in 6' to 9' cutting widths
  4" Square tubular frame
  Adjustable gang cutting angles
  1 1/2" RC Square cold drawn axle
  Blade scrapers optional
  Category 2 & 3
  Quick Hitch compatible



	LO40 SERIES 22" BLADES					
MODEL#	LO4091622	LO4091822	LO4092022	LO40101622	LO4092222	LO4092422
Cut Width (ft.)	6'	6' 8"	7' 6"	6' 10"	8' 4"	9'
Bearings	6	8	8	6	8	8
Blades	16-22"	18-22"	20-22"	16-22"	22-22"	24-22"
Spacing (in.)	9"	9"	9"	10 1/2"	9"	9"
Weight	1,500#	1,572#	1,716#	1,592#	1,914#	2,089#
Hitch	Cat. 2 & 3	Cat. 2 & 3	Cat. 2 & 3	Cat. 2 & 3	Cat. 2 & 3	Cat. 2 & 3
Color Option	Tufline Red Black	Tufline Red Black	Tufline Red Black	Tufline Red Black	Tufline Red Black	Tufline Red Black
List	\$7,814	\$8,548	\$9,429	\$8,562	\$9,780	\$9,900

	LO40 SERIES 24" BLADES					
MODEL#	LO4091624	LO4091824	LO4092024	LO40101624	LO4092224	LO4092424
Cut Width (ft.)	6'	6' 8"	7' 6"	6' 10"	8' 4"	9'
Bearings	6	8	8	6	8	8
Blades	16-24"	18-24"	20-24"	16-24"	22-2"	24-24"
Spacing (in.)	9"	9"	9"	10 1/2"	9"	9"
Weight	1,725#	1,830#	2,018#	1,848#	2,150#	2,362#
Hitch	Cat. 2 & 3	Cat. 2 & 3	Cat. 2 & 3	Cat. 2 & 3	Cat. 2 & 3	Cat. 2 & 3
Color Option	Tufline Red Black	Tufline Red Black	Tufline Red Black	Tufline Red Black	Tufline Red Black	Tufline Red Black
List	\$8,656	\$9,359	\$10,097	\$9,483	\$10,501	\$11,264



LO4091824



New catalog available soon. Please call or email for quote on current pricing.

### **OPTIONAL EQUIPMENT FOR TLO & LO40**

HEAVY SCRAPER KIT FOR TLO SERIES						
Model #	Model Kit Fit	Weight	List			
SK914TLO	TLO914	156#	\$1,229			
SK916TLO	TLO916	192#	\$1,303			
SK918TLO	TLO918	207#	\$1,374			
SK920TLO	TLO920	224#	\$1,468			
SK922TLO	TLO922	250#	\$1,549			

OPTIONAL EQUIPMENT FOR TLO SERIES								
Part #	Description	Weight	List					
T7031218	Outrigger Kit with 18" plain blade	21#	\$210					
T7031220	Outrigger Kit with 20" plain blade	23#	\$224					
13187	Regreasable Bearings		\$49 per bearing					
	Plain Blades		\$5 per blade					





HEAVY SCRAPER KIT LO40 OFFSET DISC									
Model #	Model Kit Fit	Weight	List						
SK916LO40	LO40916	226#	\$1,389						
SK918LO40	LO40918	235#	\$1,443						
SK920LO40	LO40920	252#	\$1,562						
SK1016LO40	LO401016	240#	\$1,402						
SK922LO40	LO40922	286#	\$1,632						
SK924LO40	LO40924	312#	\$1,755						

OPTIONAL EQUIPMENT FOR LO40 SERIES								
Part #	Description	Weight	List					
T7031218	Outrigger Kit with 18" plain blade	21#	\$210					
T7031220	Outrigger Kit with 20" plain blade	23#	\$225					
13188	Regreasable Bearings		\$49 per bearing					
	Plain Blades		\$5 per blade					



New catalog available soon. Please call or email for quote on current pricing.

### **TW5 SERIES**

# **TANDEM WHEEL-TYPE DISC HARROW** 8' - 9' 6"

- Designed for 35 to 65 horsepower tractors
- 3" Square tube frame 1 1/8" Square hi-strength axles,
- Triple sealed ball bearings
- Front to rear leveling system & depth control
- Tube type gang hangers
- 9" or 7 1/2" or combination blade spacing
- 20" or 22" Notched blades standard
- Tongue jack & safety chain
- 3 x 8 Hyd. cylinder, set of hydraulic hoses
- 2- 9.5L 15 6 ply Imp. tires



TW5 SERIES 20" BLADES (8' - 9' 6")										
MODEL#	TW72420	TW92020	TW972220	TW92420	TW972620	TW72820				
Cut Width (ft.)	8'	8'	8'	9' 6"	9' 6"	9' 6"				
Bearings	8	8	8	8	8	8				
Horsepower	35-55	35-55	35-55	40-65	40-65	40-65				
Blades	24-20"	20-20"	22-20"	24-20"	26-20"	28-20"				
Spacing (in.)	7 1/2"	9"	9 - 7 1/2"	9"	9 - 7 1/2"	7 1/2"				
Weight	1,915#	1,805#	1,840#	1,925#	1,965#	1,995#				
Color Option	Tufline Red Black									
List	\$10,367	\$9,887	\$10,102	\$10,315	\$10,669	\$10,960				



TW5 SERIES 22" BLADES (8' - 9' 6")										
MODEL#	TW72422	TW92022	TW972222	TW92422	TW972622	TW72822				
Cut Width (ft.)	8'	8'	8'	9' 6"	9' 6"	9' 6"				
Bearings	8	8	8	8	8	8				
Horsepower	35-55	35-55	35-55	40-65	40-65	40-65				
Blades	24-22"	20-22"	22-22"	24-22"	26-22"	28-22"				
Spacing (in.)	7 1/2"	9"	9 - 7 1/2"	9"	9 - 7 1/2"	7 1/2"				
Weight	2,023#	1,895#	1,939	2,033#	2,082#	2,121#				
Color Option	Tufline Red Black									
List	\$10,868	\$10,497	\$10,745	\$11,020	\$11,426	\$11,776				



New catalog available soon. Please call or email for quote on current pricing.

# TW5 SERIES TANDEM WHEEL TYPE DISC HARROW 10' 6" - 15'

- Designed for 50 to 85 horsepower tractors
- 4" x 3" & 5" x 3" Hi-yield tube frames
- 1 1/8" Square hi-strength axles
- Triple sealed ball bearings
- Front to rear leveling system & depth control
- 9" or 7 1/2" or combination blade spacing
- 20" or 22" Disc Blades
- Notched blades standard
- Tongue jack & safety chain
- 3 x 8 Hyd. cylinder, set of hydraulic hoses,
- 2- 9.5L 15 6 ply Imp. tires



TW5 SERIES 20" BLADES (10' 6" - 13' 4")										
MODEL#	TW92820	TW973020	TW73220	TW93220	TW973420	TW73620	TW93620	TW74020	TW973820	
Cut Width (ft.)	10' 6"	10' 6"	10' 6"	12'	12'	12'	13' 4"	13' 4"	13' 4"	
Bearings	12	12	12	12	12	12	16	16	16	
Horsepower	50-75	50-75	50-75	60-80	60-80	60-80	65-85	65-85	65-85	
Blades	28-20"	30-20"	32-20"	32-20"	34-20"	36-20"	36-20"	40-20"	38-20"	
Spacing (in.)	9"	9 - 7 1/2"	7 1/2"	9"	9 - 7 1/2"	7 1/2"	9"	7 1/2"	9 - 7 1/2"	
Weight	2,370#	2,410#	2,450#	2,900#	2,950#	2,990#	2,968#	3,240#	3,180#	
Color Option	Tufline Red Black	Tufline Red Black	Tufline Red Black							
List	\$12,091	\$12,129	\$12,629	\$13,435	\$14,153	\$14,271	\$14,754	\$15,509	\$15,232	

TW5 SERIES 22" BLADES (10' 6" - 13' 4")										
MODEL#	TW92822	TW973022	TW73222	TW93222	TW973422	TW73622	TW93622	TW74022	TW973822	
Cut Width (ft.)	10' 6"	10' 6"	10' 6"	12'	12'	12'	13' 4"	13' 4"	13' 4"	
Bearings	12	12	12	12	12	12	16	16	16	
Horsepower	50-75	50-75	50-75	60-80	60-80	60-80	65-85	65-85	65-85	
Blades	28-22"	30-22"	32-22"	32-22"	34-22"	36-22"	36-22"	40-22"	38-22"	
Spacing (in.)	9"	9 - 7 1/2"	7 1/2"	9"	9 - 7 1/2"	7 1/2"	9"	7 1/2"	9 - 7 1/2"	
Weight	2,496#	2,545#	2,594#	3,044#	3,103#	3,152#	3,130#	3,420#	3,351#	
Color Option	Tufline Red Black									
List	\$12,670	\$12,747	\$13,051	\$14,095	\$14,852	\$15,012	\$15,520	\$16,298	\$16,230	

TW5 SERIES DUAL WHEEL MODELS (14' - 15')										
MODEL#	TW74420	TW74422	TW974220	TW974222	TW94020	TW94022				
Cut Width (ft.)	14'	14'	14'	14'	15'	15'				
Bearings	16	16	16	16	16	16				
Horsepower	70-85	70-85	70-85	70-85	70-85	70-85				
Blades	44-20"	44-22"	42-20"	42-22"	40-20"	40-22"				
Spacing (in.)	7 1/2"	7 1/2"	9 - 7 1/2"	9 - 7 1/2"	9"	9"				
Weight	3,340#	3,538#	3,330#	3,519#	3,390#	3,570#				
Color Option	Tufline Red Black									
List	\$17,123	\$18,052	\$16,540	\$17,836	\$16,948	\$17,618				



## New catalog @ PITHO NATL PEOPLE FRIMENTALIFOR OF WHO CUrrent pricing.

	HEAVY SCRAPER KIT FOR TW5 SERIES 8' - 9'6" MODELS							
Model #	Model Kit Fit	Weight	List					
SK7245	TW724	210#	\$1,657					
SK9205	TW920	192#	\$1,596					
SK97225	TW9722	205#	\$1,619					
SK9245	TW924	215#	\$1,763					
SK97265	TW9726	225#	\$1,813					
SK7285	TW728	235#	\$1,889					

OPTIONAL EQUIPMENT FOR TW5 SERIES 8' - 9' 6" MODELS									
Part #	Description	Weight	List						
T70316	Outrigger Assembly with 16" blades	42#	\$395						
T70318	Outrigger Assembly with 18" blades	46#	\$417						
15169	Outrigger Scraper Kit (both sides)	22#	\$189						
11477	Balk Breaker Assembly with Point	27#	\$391						
12875	SMV Sign & Bracket	6#	\$70						
13187	Regreasable Bearings		\$49 per bearing						
	Plain Blades		\$5						

	OPTIONAL EQUIPMENT TW5 10'6" - 15' MODELS								
Part #	Description	Weight	List						
13160T	Dual Wheel Kit with 9.5L Tires	118#	\$1,446						
T70316	Outrigger Kit with 16" plain blades	42#	\$391						
T70318	Outrigger Kit with 18" plain blades	46#	\$417						
15169	Outrigger Scraper Kit (both sides)	22#	\$189						
11476	Balk Breaker Assembly with Point	27#	\$391						
12875	SMV Sign & Bracket	6#	\$75						
13187	Regreasable Bearings		\$49 per bearing						
	Plain Blades		\$5 per blade						





# PRICES HAVE BEEN UPDATED FOR 2024. New catalog and phonon Please of Portions for the Pricing.

TW5 ROLLER BASKET										
Model #	Model Kit Fit	Baskets	Width	Weight	List					
RB1508	TW5 series - 8' cut**	2-54	117"	788#	\$3,534					
RB1509	TW5 series - 9'6" cut**	2-60"	129"	798#	\$3,873					
RB1510	TW5 series - 10'6" cut**	2-66"	141"	809#	\$4,055					
RB1512	TW5 series - 12' cut**	2-78"	165"	833#	\$4,893					



TW973022 \*Shown with optional Roller Basket -RB15410\*

HEAVY SCRAPER KIT TW5 10'6" - 15' MODELS								
Model #	Model Kit Fit	Weight	List					
SK9285	TW928	309#	\$1,924					
SK97305	TW9730	318#	\$1,953					
SK7325	TW732	328#	\$2,190					
SK9325	TW932	389#	\$2,202					
SK97345	TW9734	403#	\$2,290					
SK7365	TW736	413#	\$2,392					
SK9365	TW936	427#	\$2,416					
SK7405	TW740	456#	\$2,563					
SK97385	TW9738	442#	\$2,579					
SK7445	TW744	461#	\$2,738					
SK97425	TW9742	520#	\$2,581					
SK9405	TW940	446#	\$2,709					



New catalog available soon. Please call or email for quote on current pricing.

### **TW6 SERIES**

### **TANDEM WHEEL - TYPE DISC HARROW**

- Designed for 60 to 160 horsepower tractors
- Heavy duty 6" x 4" and 4" x 4" main frame
- 1 1/2" Hi-strength gang axles
- Triple sealed ball bearings
- 9" or 10 1/2" blade spacing
- 22" or 24" blades
- Notched blades
- Tongue jack & safety chain
- 4 x 8 Hydraulic cylinder, set of hydraulic hoses
- Dual Wheels, 4- 9.5L 15 6 ply implement tires
- SMV Sign



TW6 SERIES 22" BLADES (9' - 12')									
MODEL#	TW6102022	TW692422	TW692822	TW6102422	TW693222	TW6102822			
Cut Width (ft.)	9'	9' 6"	10' 6"	10' 6"	12'	12'			
Bearings	8	8	8	8	8	8			
Horsepower	60-75	65-75	65-75	70-85	80-90	85-95			
Blades	20-22"	24-22"	28-22"	24-22"	32-22"	28-22"			
Spacing (in.)	10 1/2"	9"	9"	10 1/2"	9"	10 1/2"			
Weight	3,231#	3,349#	4,065#	3,991#	4,410#	4,260#			
Color Option	Tufline Red Black								
List	\$15,740	\$16,320	\$17,636	\$16,802	\$18,883	\$18,239			

TW6 SERIES 24" BLADES (9' - 12')									
MODEL#	TW6102024	TW692424	TW692824	TW6102424	TW693224	TW6102824			
Cut Width (ft.)	9'	9' 6"	10' 6"	10' 6"	12'	12'			
Bearings	8	8	8	8	8	8			
Horsepower	60-75	65-75	65-75	70-85	80-90	85-95			
Blades	20-24"	24-24"	28-24"	24-24"	32-24"	28-24"			
Spacing (in.)	10 1/2"	9"	9"	10 1/2"	9"	10 1/2"			
Weight	3,511#	3,679#	4,401#	4,279#	4,794#	4,570#			
Color Option	Tufline Red Black								
List	\$16,388	\$17178	\$18,497	\$17,392	\$20,242	\$19,351			

TW6 SERIES 22" BLADES (13' 4" - 17')									
MODEL#	TW693622	TW6103222	TW694022	TW6103622	TW694422	TW6104022			
Cut Width (ft.)	13' 4"	13' 4"	15'	15'	16' 8"	17'			
Bearings	12	12	12	12	16	16			
Horsepower	110-120	110-120	120-140	120-140	130-150	140-160			
Blades	36-22"	32-22"	40-22"	36-22"	44-22"	40-22"			
Spacing (in.)	9"	10 1/2"	9"	10 1/2"	9"	10 1/2"			
Weight	4,726#	4,586#	5,059#	4,887#	5,409#	5,630#			
Color Option	Tufline Red Black								
List	\$21,141	\$20,079	\$22,774	\$21,614	\$24,199	\$24,879			



## New catalog available soon. Please call or email for quote on current pricing.

		TW6 SERIES	24" BLADES (1	3' 4" - 17')		
MODEL#	TW693624	TW6103224	TW694024	TW6103624	TW694424	TW6104024
Cut Width (ft.)	13' 4"	13' 4"	15'	15'	16' 8"	17'
Bearings	12	12	12	12	16	16
Horsepower	110-120	110-120	120-140	120-140	130-150	140-160
Blades	36-24"	32-24"	40-24"	36-24"	44-24"	40-24"
Spacing (in.)	9"	10 1/2"	9"	10 1/2"	9"	10 1/2"
Weight	5,158#	4,970#	5,539#	5,319#	5,937	6,136#
Color Option	Tufline Red Black					
List	\$22,386	\$21,526	\$24,199	\$23,058	\$26,541	\$26,411

## TW6 SERIES - SHOCK FLEX TANDEM WHEEL - TYPE DISC HARROW

- Designed for 60 to 140 horsepower tractors
- Heavy duty 6" x 4" and 4" x 4" main frame
- 1 1/2" Hi-strength gang axles
- Triple sealed ball bearings
- 9" or 10 1/2" blade spacing
- 22" or 24" blades
- Notched blades
- Tongue jack & safety chain
- 4 x 8 Hydraulic cylinder, set of hydraulic hoses
- Dual Wheels, 4-9.5L 15 6 ply implement tires
- SMV Sign



	TW6 SERIES 22" BLADES (SHOCK FLEX)								
MODEL#	TW692822SF	TW6102422SF	TW693222SF	TW6102822SF	TW693622SF	TW6103222SF	TW694022SF	TW6103622SF	
Cut Width (ft.)	10' 6"	10' 6"	12'	12'	13' 4"	13' 4"	15'	15'	
Bearings	8	8	8	8	12	12	12	12	
Horsepower	65-75	70-85	80-90	85-95	110-120	110-120	120-140	120-140	
Blades	28-22"	24-22"	32-22"	28-22"	36-22"	32-22"	40-22"	36-22"	
Spacing (in.)	9"	10 1/2"	9"	10 1/2"	9"	10 1/2"	9"	10 1/2"	
Weight	4,533#	4,595#	4,828#	4,550#	5,144#	4,940#	5,477#	5,305#	
Color Option	Tufline Red Black	Tufline Red Black	Tufline Red Black	Tufline Red Black	Tufline Red Black	Tufline Red Black	Tufline Red Black	Tufline Red Black	
List	\$19,692	\$18,326	\$20,856	\$20,293	\$22,904	\$22,914	\$25,662	\$24,906	

	TW6 SERIES 24" BLADES (SHOCK FLEX)							
MODEL#	TW692824SF	TW6102424SF	TW693224SF	TW6102824SF	TW693624SF	TW6103224SF	TW694024SF	TW6103624SF
Cut Width (ft.)	10' 6"	10' 6"	12'	12'	13' 4"	13' 4"	15'	15'
Bearings	8	8	8	8	12	12	12	12
Horsepower	65-75	70-85	80-90	85-95	110-120	110-120	120-140	120-140
Blades	28-24"	24-24"	32-24"	28-24"	36-24"	32-24"	40-24"	36-24"
Spacing (in.)	9"	10 1/2"	9"	10 1/2"	9"	10 1/2"	9"	10 1/2"
Weight	4,869#	4,883#	5,212#	4,886#	5,576#	5,324#	5,957#	5,737#
Color Option	Tufline Red Black	Tufline Red Black	Tufline Red Black	Tufline Red Black	Tufline Red Black	Tufline Red Black	Tufline Red Black	Tufline Red Black
List	\$20,748	\$19,409	\$22,297	\$21,554	\$25,274	\$24,357	\$27,466	\$26,895



## New catalog available soon. Please call or email for quote on current pricing. OPTIONAL EQUIPMENT FOR TW6

	HEAVY SCRAPER KIT TW6 S	SERIES	
Model #	Model Kit Fit	Weight	List
SK10206	TW61020	249#	\$1,600
SK9246	TW6924	278#	\$1,785
SK9286	TW6928	320#	\$2,106
SK10246	TW61024	298#	\$1,879
SK9326	TW6932	353#	\$2,328
SK9366	TW6936	441#	\$2,510
SK10286	TW61028	326#	\$2,144
SK10326	TW61032	406#	\$2,326
SK10366	TW61036	448#	\$2,534
SK9406	TW6940	479#	\$2,713
SK9446	TW6944	574#	\$2,885
SK10406	TW61040	536#	\$2,726

OPTIONAL EQUIPMENT TW6 SERIES									
Part #	Description	Weight	List						
T70318	Outrigger Kit with 18" plain blades	46#	\$417						
15169	Outrigger Scraper Kit (both sides)	22#	\$125						
11476	Balk Breaker Assembly with Point	27#	\$391						
12875	SMV Sign & Bracket	6#	\$75						
13188	Regreasable Bearings		\$49 Each						
	Plain Blades		\$5 per blade						

	TW6 ROLLER BASKET											
Model #	Model Kit Fit	Baskets	Width	Weight	List							
RB1610	TW6 series - 10'6" cut**	2-66"	141"	843#	\$4,281							
RB1612	TW6 series - 12' cut**	2-78"	165"	867#	\$4,961							
RB1613	TW6 series - 13'6" cut**	2-78"	165"	867#	\$5,300							
RB1615	TW6 series - 15' cut**	1-54" / 2-66"	198"	1,013#	\$5,979							









## New catalog available soon. Please call or email for quote on current pricing.

### 38 SERIES

## OFFSET DISC HARROWS 6' - 10' 6" 9" BLADE SPACING MODELS

- Designed for 50 to 80 horsepower tractors
- 4" Square tube main frame
- 5" x 3" Rectangle gang beams
- 1 1/2" RC steel axles
- Triple sealed ball bearings
- Depth control system
- Front to rear spring loaded leveling system
- Gang angle adjustable
- Tubular or Shock Flex Gang Hangers
- 4 x 8 cylinder, set of hoses
- 2-9.5L 6 ply implement tires
- Tongue jack
- Safety chain
- 22" or 24" Notched blades standard



		38 SERIES	22" BLADES (9"	SPACING)		
MODEL#	3891622	3891822	3892022	3892222	3892422	3892822
Cut Width (ft.)	6'	6' 8"	7' 6"	8' 4"	9'	10' 6"
Bearings	6	6	8	7 PB	8	8
Horsepower	50	55	55-68	60-65	65-70	75
Blades	16-22"	18-22"	C 20-22"	22-22"	24-22"	28-22"
Spacing (in.)	9"	9"	9"	9"	9"	9"
Tube Weight	2,614#	2,681#	2,851#	2,947#	3,044#	3,604#
Color Option	Tufline Red Black					
Tube List		TEMPORARILY	SUSPENDED -	PLEASE CALL	FOR PRICING	
	38	SERIES 22" BL	ADES (9" SPACI	NG) SHOCK FL	EX	
MODEL#	N/A	3891822SF	3892022SF	3892222SF	3892422SF	3892822SF
SF Weight	N/A	2,813#	3,027#	3,123#	3,220#	3,780#
SF List	N/A	TEMP	ORARILY SUSP	ENED - PLEASE	CALL FOR PRICE	CING

		38 SERIE	S 24" BLADES (9	" SPACING)		
MODEL#	3891624	3891824	3892024	3892224	3892424	3892824
Cut Width (ft.)	6'	6' 8"	7' 6"	8' 4"	9'	10' 6"
Bearings	6	6	8	INFU	8	8
Horsepower	50	55	5500	60-65	65-70	75
Blades	16-24"	18-24" 🧲	20-24"	22-24"	24-24"	28-24"
Spacing (in.)	9"	9"	9"	9"	9"	9"
<b>Tube Weight</b>	2,806#	2,897#	3,091#	3,211#	3,332#	3,940#
Color Option	Tufline Red Black					
Tube List		TEMPORARIL'	Y SUSPENDED -	PLEASE CALL FO	OR PRICING	
	38	SERIES 24" B	LADES (9" SPAC	ING) SHOCK FL	EX	
MODEL#	N/A	3891824SF	3892024SF	3892224SF	3892424SF	3892824SF
SF Weight	N/A	3,029#	3,267#	3,387#	3,508#	4,116#
SF List	N/A	TEMI	PORARILY SUSP	ENDED - PLEASI	E CALL FOR PR	ICING



## New catalog available soon. Please call or email for quote on current pricing.

### 38 SERIES

## OFFSET DISC HARROWS 6'- 10' 2" 10 1/2" SPACING MODELS

- Designed for 50 to 90 horsepower tractors
- 4" Square tube main frame
- 5" x 3" Rectangle gang beams
- 1 1/2" RC steel axles, triple sealed ball bearings
- Depth control system
- Front to rear spring loaded leveling system
- Tongue & yoke system for side draft control
- Gang angle adjustable
- Tubular gang hangers or shock flex hangers
- 4 x 8 cylinder, set of hoses
- 2-9.5L 6 ply implement tires
- Tongue jack & Safety chain
- 22" or 24" Notched blades standard



	38	SERIES 22"	BLADES (10 1	/2" SPACING)		
MODEL#	38101422	38101622	38101822	38102022	38102222	38102422
Cut Width (ft.)	6'	6' 10"	7' 8"	8' 6"	9' 4"	10' 2"
Bearings	6	6	8	mED	8	8
Horsepower	50	55	60	109	70	75
Blades	14-22"	16-22"	GP2E	20-22"	22-22"	24-22"
Spacing (in.)	10 1/2"	10 1/2	10 1/2"	10 1/2"	10 1/2"	10 1/2"
<b>Tube Weight</b>	2,564#	2,777#	2,889#	2,999#	3,044#	3,312#
Color Option	Tufline Red Black					
Tube List	TE	MPORARILY	SUSPENDED -	PLEASE CAL	L FOR PRICING	G
	38 SERIE	S 22" BLADE	S (10 1/2" SPA	CING) SHOCK	( FLEX	
MODEL#	N/A	38101622SF	38101822SF	38102022SF	38102222SF	38102422SF
SF Weight	N/A	2,909#	3,065#	3,175#	3,220#	3,488#
SF List	N/A	TEMPOR	ARILY SUSPE	NDED - PLEAS	E CALL FOR F	PRICING

		38 SERIES 24"	BLADES (10 1	2" SPACING)		
MODEL#	38101424	38101624	38101824	38102024	38102224	38102424
Cut Width (ft.)	6'	6' 10"	7' 8"	8' 6"	9' 4"	10' 2"
Bearings	6	6	8		8	8
Horsepower	50	55	SPEN	05	70	75
Blades	14-24"	16-2 <b>4</b> "	8-24	20-24"	22-24"	24-24"
Spacing (in.)	10 1/2"	10 1/2"	10 1/2"	10 1/2"	10 1/2"	10 1/2"
<b>Tube Weight</b>	2,732#	2,969#	3,105#	3,239#	3,308#	3,600#
Color Option	Tufline Red Black					
Tube List		TEMPORARILY	SUSPENDED -	PLEASE CALL	FOR PRICING	
	38 SE	RIES 24" BLADE	ES (10 1/2" SPA	CING) SHOCK	FLEX	
MODEL#	N/A	38101624SF	38101824SF	38102024SF	38102224SF	38102424SF
SF Weight	N/A	3,101#	3,281#	3,415#	3,484#	3,776#
SF List	N/A	TEMPOR	ARILY SUSPEN	DED - PLEASE	CALL FOR PRIC	CING



## PRICES HAVE BEEN UPDATED FOR 2024. New catalog available soon. Please call or email for quote on current pricing.

## **OPTIONAL EQUIPMENT FOR 38 SERIES**

HEAVY SCRAPER KIT 38 SERIES 9" SPACING MODELS										
Model #	Model Kit Fit	Weight	List							
SK91638	38916	233#	\$1,462							
SK91838	38918	276#	\$1,504							
SK92038	38920	294#	\$1,526							
SK92238	38922	325#	\$1,697							
SK92438	38924	359#	\$1,793							
SK92838	38928	460#	\$2,055							

HEAVY SCRAPER KIT 38 SERIES 10 1/2" SPACING MODELS									
Model #	Model Kit Fit	Weight	List						
SK101438	381014	219#	\$1,495						
SK101638	381016	252#	\$1,572						
SK101838	381018	277#	\$1,572						
SK102038	381020	303#	\$1,656						
SK102238	381022	330#	\$1,726						
SK102438	381024	352#	\$1,819						

OPTIONAL EQUIPMENT 38 SERIES									
Part #	Description	Weight	List						
T7031216	Outrigger Kit with 16" plain blade	21#	\$203						
T7031218	Outrigger Kit with 18" plain blade	23#	\$208						
13188	Regreasable Bearings 1 1/2		\$49 per bearing						
13160T	Dual Wheel Kit WITH 9.5L TIRES	118#	\$1,446						
12875	Slow Moving Vehicle Sign & Bracket	6#	\$75						
	Plain Blades		\$5 per blade						









New catalog available soon. Please call or email for quote on current pricing.

## 42 SERIES OFFSET DISC HARROWS 6'8" - 13' 6" 9" SPACING MODELS

- Designed for 60 to 120 horsepower tractors
- 6" x 4" Main frame and 6" x 4" gang beams
- 1 1/2" RC Steel axles, triple sealed ball bearings
- Depth control system and gangs adjustable by turnbuckles
- Standard dual wheels
- Tubular gang hangers or shock flex hangers
- 4 x 8 cylinder, set of hoses
- 4-9.5L 6 ply implement tires
- Tongue jack
- Safety chain
- 24" or 26" Notched blades standard



MODEL#	4291824	4292024	4292224	4292424	4292824	4293224	4293624
Cut Width (ft.)	6' 8"	7' 6"	8' 4"	9'	10' 6"	12'	13' 6"
Bearings	8	8	8	8	8	12	12
Horsepower	65	75	85-90	95	100	110	120
Blades	18-24"	20-24"	22-24"	24-24"	28-24"	32-24"	36-24"
Spacing (in.)	9"	9"	9"	9"	9"	9"	9"
<b>Tube Weight</b>	3,811#	3,904#	4,154#	4,444#	4,724#	5,016#	5,143#
Color Option	Tufline Red Black	Tufline Red Black	Tufline Red Black	Tufline Red Black	Tufline Red Black	Tufline Red Black	Tufline Red Black
Tube List	\$16,795	\$17,345	\$17,928	\$18,405	\$20,516	\$21,953	\$24,201
	4	42 SERIES 24'	"BLADES (9"	SPACING) SH	HOCK FLEX		
MODEL#	4291824SF	4292024SF	4292224SF	4292424SF	4292824SF	4293224SF	4293624SF
SF Weight	3,907#	4,000#	4,250#	4,540#	4,868#	5,161#	5,311#
SF List	\$17,787	\$18,306	\$18,855	\$19,305	\$21,297	\$23,429	\$25,550
		42 SER	RIES 26" BLAD	DES (9" SPAC	ING)		
MODEL#	4291826	4292026	4292226	4292426	4292826	4293226	4293626
WODEL #							
Cut Width (ft.)	6' 8"	7' 6"	8' 4"	9'	10' 6"	12'	13' 6"
			8' 4" 8	9' 8	10' 6" 8	12' 12	13' 6" 12
Cut Width (ft.)	6' 8"	7' 6"					
Cut Width (ft.) Bearings	6' 8" 8 65 18-26"	7' 6" 8 75 20-26"	8 85-90 22-26"	8 95 24-26"	8 100 28-26"	12 110 32-26"	12 120 36-26"
Cut Width (ft.) Bearings Horsepower	6' 8" 8 65	7' 6" 8 75	8 85-90	8 95	8 100	12 110	12 120
Cut Width (ft.) Bearings Horsepower Blades	6' 8" 8 65 18-26"	7' 6" 8 75 20-26"	8 85-90 22-26"	8 95 24-26"	8 100 28-26"	12 110 32-26"	12 120 36-26"
Cut Width (ft.) Bearings Horsepower Blades Spacing (in.)	6' 8" 8 65 18-26" 9"	7' 6" 8 75 20-26" 9"	8 85-90 22-26" 9"	8 95 24-26" 9"	8 100 28-26" 9"	12 110 32-26" 9"	12 120 36-26" 9"
Cut Width (ft.) Bearings Horsepower Blades Spacing (in.) Tube Weight	6' 8" 8 65 18-26" 9" 3,942# Tufline Red	7' 6" 8 75 20-26" 9" 4,070# Tufline Red	8 85-90 22-26" 9" 4,300# Tufline Red	8 95 24-26" 9" 4,576# Tufline Red	8 100 28-26" 9" 4,903# Tufline Red	12 110 32-26" 9" 5,200# Tufline Red	12 120 36-26" 9" 5,487# Tufline Red
Cut Width (ft.) Bearings Horsepower Blades Spacing (in.) Tube Weight Color Option	6' 8" 8 65 18-26" 9" 3,942# Tufline Red Black \$17,445	7' 6" 8 75 20-26" 9" 4,070# Tufline Red Black \$18,070	8 85-90 22-26" 9" 4,300# Tufline Red Black	8 95 24-26" 9" 4,576# Tufline Red Black \$19,275	8 100 28-26" 9" 4,903# Tufline Red Black \$21,530	12 110 32-26" 9" 5,200# Tufline Red Black	12 120 36-26" 9" 5,487# Tufline Red Black
Cut Width (ft.) Bearings Horsepower Blades Spacing (in.) Tube Weight Color Option	6' 8" 8 65 18-26" 9" 3,942# Tufline Red Black \$17,445	7' 6" 8 75 20-26" 9" 4,070# Tufline Red Black \$18,070	8 85-90 22-26" 9" 4,300# Tufline Red Black \$18,725	8 95 24-26" 9" 4,576# Tufline Red Black \$19,275	8 100 28-26" 9" 4,903# Tufline Red Black \$21,530	12 110 32-26" 9" 5,200# Tufline Red Black	12 120 36-26" 9" 5,487# Tufline Red Black
Cut Width (ft.) Bearings Horsepower Blades Spacing (in.) Tube Weight Color Option Tube List	6' 8" 8 65 18-26" 9" 3,942# Tufline Red Black \$17,445	7' 6" 8 75 20-26" 9" 4,070# Tufline Red Black \$18,070	8 85-90 22-26" 9" 4,300# Tufline Red Black \$18,725	8 95 24-26" 9" 4,576# Tufline Red Black \$19,275	8 100 28-26" 9" 4,903# Tufline Red Black \$21,530	12 110 32-26" 9" 5,200# Tufline Red Black \$22,971	12 120 36-26" 9" 5,487# Tufline Red Black \$25,349
Cut Width (ft.) Bearings Horsepower Blades Spacing (in.) Tube Weight Color Option Tube List	6' 8" 8 65 18-26" 9" 3,942# Tufline Red Black \$17,445	7' 6"  8  75  20-26"  9"  4,070#  Tufline Red Black \$18,070  42 SERIES 26' 4292026SF	8 85-90 22-26" 9" 4,300# Tufline Red Black \$18,725 BLADES (9" 4292226SF	8 95 24-26" 9" 4,576# Tufline Red Black \$19,275 SPACING) SH	8 100 28-26" 9" 4,903# Tufline Red Black \$21,530 HOCK FLEX 4292826SF	12 110 32-26" 9" 5,200# Tufline Red Black \$22,971	12 120 36-26" 9" 5,487# Tufline Red Black \$25,349



## New catalog available soon. Please call or email for quote on current pricing.

#### **42 SERIES**

## Offset Disc Harrows 7' 8" - 13' 6" 10 1/2" Spacing Models

- Designed for 65 to 120 horsepower tractors
- 6" x 4" Main frame and 6" x 4" Gang beams
- 1 1/2" RC Steel axles
- Triple sealed ball bearings
- Depth control system
- Standard dual wheels
- Tongue & yoke system for side draft control
- Gangs adjustable by turnbuckles
- Tubular gang hangers or shock flex hangers
- 4 x 8 Cylinder, set of hoses
- 4-9.5L 6 ply implement tires
- Tongue jack & safety chain
- 24" or 26" Notched blades



		42 SERIES 24"	BLADES (10 1/2'	' SPACING)		
MODEL#	42101824	42102024	42102224	42102424	42102824	42103224
Cut Width (ft.)	7' 8"	8' 6"	9' 4"	10' 2"	11' 10"	13' 6"
Bearings	8	8	8	8	12	12
Horsepower	80-85	90-95	95-100	100	110-115	120
Blades	18-24"	20-24"	22-24"	24-24"	28-24"	32-24"
Spacing (in.)	10 1/2"	10 1/2"	10 1/2"	10 1/2"	10 1/2"	10 1/2"
<b>Tube Weight</b>	3,906#	4,132#	4,298#	4,541#	5,020#	5,134#
Color Option	Tufline Red Black					
Tube List	\$17,016	\$17,370	\$17,995	\$18,939	\$21,500	\$22,165
	42 SEI	RIES 24" BLADE	S (10 1/2" SPAC	ING) SHOCK FL	EX	
MODEL#	42101824SF	42102024SF	42102224SF	42102424SF	42102824SF	42103224SF
SF Weight	4,002#	4,228#	4,394#	4,649#	5,164#	5,278#
SF List	\$18,938	\$19,291	\$19,916	\$20,860	\$24,382	\$25,047

		40.050150.0	011 DI ADEO //O	4 (0)) ODA OINIO)		
		42 SERIES 2	6" BLADES (10	1/2" SPACING)		
MODEL#	42101826	42102026	42102226	42102426	42102826	42103226
Cut Width (ft.)	7' 8"	8' 6"	9' 4"	10' 2"	11' 10"	13' 6"
Bearings	8	8	8	8	12	12
Horsepower	80-85	90-95	95-100	100	110-115	120
Blades	18-26"	20-26"	22-26"	24-26"	28-26"	32-26"
Spacing (in.)	10 1/2"	10 1/2"	10 1/2"	10 1/2"	10 1/2"	10 1/2"
<b>Tube Weight</b>	3,995#	4,264#	4,430#	4,699#	5,525#	5,356#
Color Option	Tufline Red Black					
Tube List	\$17,670	\$18,095	\$18,793	\$19,809	\$22,512	\$23,325
	42 S	ERIES 26" BLA	DES (10 1/2" SP	ACING) SHOCK	FLEX	
MODEL#	42101826SF	42102026SF	42102226SF	42102426SF	42102826SF	42103226SF
SF Weight	4,091#	4,360#	4,526#	4,807#	5,394#	5,500#
SF List	\$19,591	\$20,016	\$20,714	\$21,730	\$25,394	\$26,207



New catalog available soon. Please call or email for quote on current pricing.

## **OPTIONAL EQUIPMENT FOR 42 SERIES**

HEAVY SCRAPER KIT 42 SERIES 9" SPACING MODELS						
Model #	Model Kit Fit	Weight	List			
SK91842	42918	276#	\$1,504			
SK92042	42920	294#	\$1,526			
SK92242	42922	325#	\$1,635			
SK92442	42924	359#	\$1,793			
SK92842	42928	460#	\$2,055			
SK93242	42932	527#	\$2,327			
SK93642	42936	580#	\$2,450			

HEAVY SCRAPER KIT 42 SERIES 10 1/2" SPACING MODELS					
Model #	Model Kit Fit	Weight	List		
SK101842	421018	277#	\$1,572		
SK102042	421020	303#	\$1,656		
SK102242	421022	330#	\$1,726		
SK102442	421024	352#	\$1,819		
SK102842	421028	410#	\$2,172		
SK103242	421032	527#	\$2,327		

OPTIONAL EQUIPMENT 42 SERIES					
Part #	Description	Weight	List		
T7031218	Outrigger Kit with 18" plain blade	23#	\$227		
T7031220	Outrigger kit with 20" plain blade	23#	\$243		
13188	Regreasable Bearings 1 1/2"		\$49 per bearing		
12875	Slow Moving Vehicle Sign & Bracket	6#	\$75		
	Plain Blades		\$5 per blade		









## New catalog available soon. Please call or email for quote on current pricing.

### **VT SERIES**

## **VERTICAL TILLAGE**

- Designed for 85-150 horsepower tractors 1 1/8" RC Square cold drawn axles,
- Sealed ball bearings

- Front to rear leveling system
  Angle adjustable by 0-12\*
  20" Straight Fluted or 22" V-Trex Concave blades
- Straight Fluted of 22 V-Shock Flex Hangers
  Tongue jack & safety chain
  Hydraulic cylinder & hoses
  (4) 11L- 15 8 ply Imp. tires
  Rolling Basket
  SMV Sign



VT SERIES FLUTED BLADES								
MODEL#	VT73220S	TV73220L	VT73620S	VT73620L	VT74020S	VT74020L	VT74420S	VT74420L
Cut Width (ft.)	10'6"	10' 6"	12'	12'	13' 6"	13' 6"	15'	15'
Bearings	12 Sealed	12 Re-lube	12 Sealed	12 Re-lube	16 Sealed	16 Re-lube	16 Sealed	16 Re-lube
Horsepower	85-100	85-100	95-120	95-120	105-130	105-130	120-150	120-150
Blades	32-20"	32-20"	36-20"	36-20"	40-20"	40-20"	44-20"	44-20"
Spacing (in.)	7 1/2"	7 1/2"	7 1/2"	7 1/2"	7 1/2"	7 1/2"	7 1/2"	7 1/2"
Weight	5,980#	5,980#	6,864#	6,864#	7,760#	7,760#	8,075#	8,075#
Color Option	Tufline Red Black							
List	\$33,006	\$33,670	\$34,787	\$35,451	\$36,640	\$37,525	\$39,150	\$40,036

VT SERIES VT-REX BLADES								
MODEL#	VT73222S	TV73222L	VT73622S	VT73622L	VT74022S	VT74022L	VT74422S	VT74422L
Cut Width (ft.)	10'6"	10' 6"	12'	12'	13' 6"	13' 6"	15'	15'
Bearings	12 Sealed	12 Re-lube	12 Sealed	12 Re-lube	16 Sealed	16 Re-lube	16 Sealed	16 Re-lube
Horsepower	85-100	85-100	95-120	95-120	105-130	105-130	120-150	120-150
Blades	32-22"	32-22"	36-22"	36-22"	40-22"	40-22"	44-22"	44-22"
Spacing (in.)	7 1/2"	7 1/2"	7 1/2"	7 1/2"	7 1/2"	7 1/2"	7 1/2"	7 1/2"
Weight	6.140#	6,140#	7,044#	7,044#	7,960#	7,960#	8,295#	8,295#
Color Option	Tufline Red Black							
List	\$33,449	\$34,112	\$35,285	\$35,950	\$37,194	\$38,080	\$39,759	\$40,645





New catalog available soon. Please call or email for quote on current pricing.

## **OPTIONAL EQUIPMENT FOR VT SERIES**

HEAVY SCRAPER KIT VT SERIES					
Model #	Model Kit Fit	Weight	List		
SK732VT	VT732	328#	\$2,236		
SK736VT	VT736	413#	\$2,434		
SK740VT	VT740	456#	\$2,609		
SK744VT	VT744	461#	\$2,777		

OPTIONAL EQUIPMENT VT SERIES					
Part #	Description	Weight	List		
T70318	Outrigger Kit with 18" plain blade	46#	\$417		
T70320	Outrigger Kit with 20" plain blade	52#	\$433		
11476	Balk Breaker, with Point	34#	\$391		









New catalog available soon. Please call or email for quote on current pricing.



### **Well Built, Performance Driven Implements**

### Monroe Tufline Mfg.

P.O. Box 7755 • 2219 Tufline Lane Columbus, MS 39705 Phone: 662-328-8347 Fax: 662-328-8361

www.monroetufline.com







